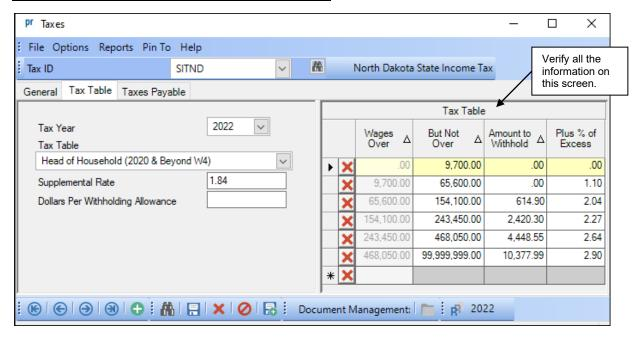
# **2022 North Dakota State Tax Information**

North Dakota Office of the State Tax Commissioner:

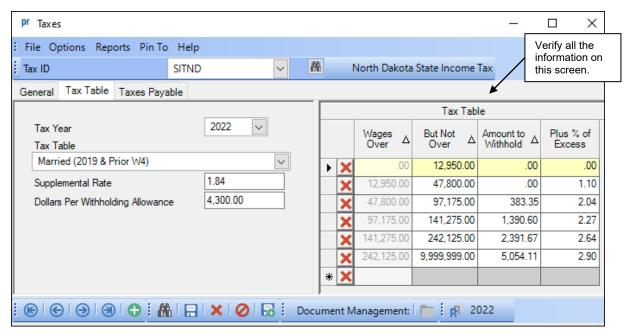
https://www.nd.gov/tax/user/businesses/formspublications/income-tax-withholding/guidelines-publications

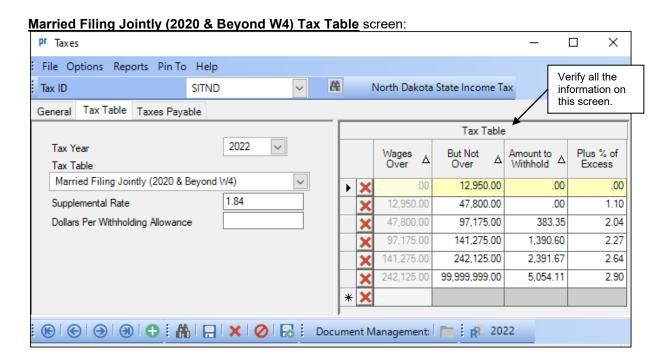
To verify the 2022 tax information, either key in the Tax ID or search for the ID in the Taxes option. On the Tax Table tab, enter 2022 in the Tax Year and select the Tax Table type to view. Below are screen images of the 2022 tax information. Refer to Help Topic – Changing a Tax for detailed instructions to manually change a tax if needed.

#### Head of Household (2020 & Beyond W4) Tax Table screen:

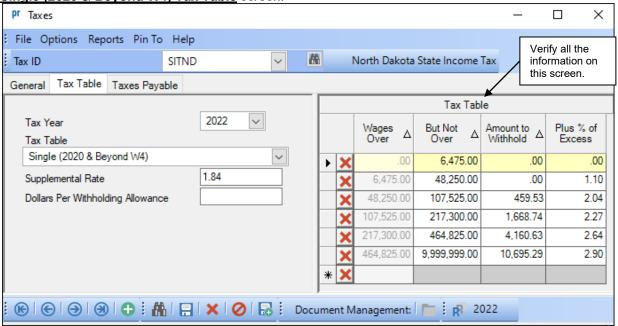


### Married (2019 & Prior W4) Tax Table screen:

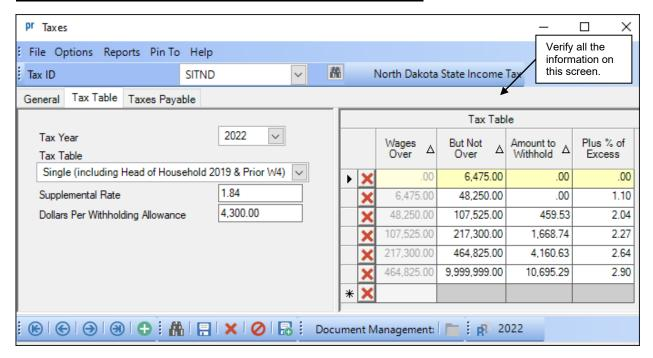




Single (2020 & Beyond W4) Tax Table screen:



### Single (including Head of Household 2019 & Prior W4) Tax Table screen:



## **2022 North Dakota State Unemployment Information**

Job Service North Dakota: http://www.jobsnd.com/unemployment-business/resources

The Taxable Wage Base for 2022 has decreased to \$38,400. To verify the information, either key in the Tax ID or search for the ID in the Taxes option. On the Tax Table tab, enter 2022 in the Tax Year. When prompted to copy the previous year tax table, select **Yes**. The Tax Rate and Limit will reflect the values from the previous year and should be edited to be the appropriate figures if necessary. Refer to Help Topic – Changing a Tax for detailed instructions to manually change a tax if needed. For some employers, the limit field may be blank – contact Job Service if you are unsure how to set up your district.