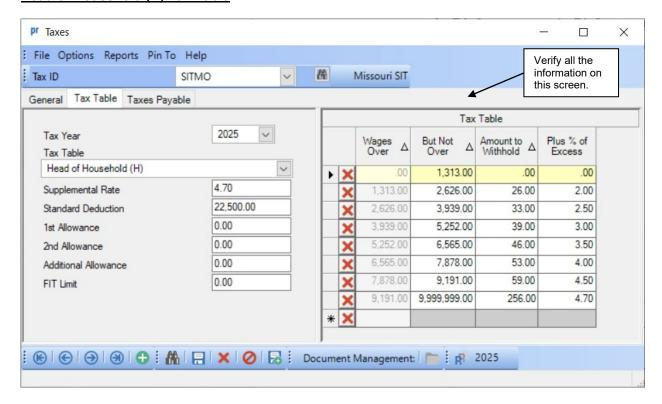
2025 Missouri State Tax Information

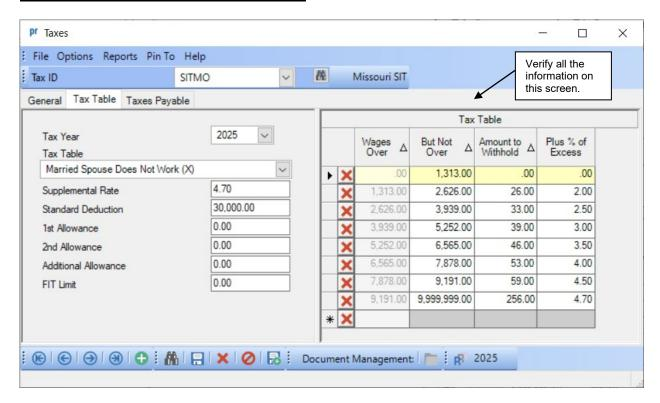
Missouri Department of Revenue: https://dor.mo.gov/taxation/business/tax-types/withholding/

To verify the 2025 tax information, either key in the Tax ID or search for the ID in the Taxes option. On the Tax Table tab, enter 2025 in the Tax Year and select the Tax Table type to view. Below are screen images of the 2025 tax information. Refer to Help Topic – Changing a Tax for detailed instructions to manually change a tax if needed.

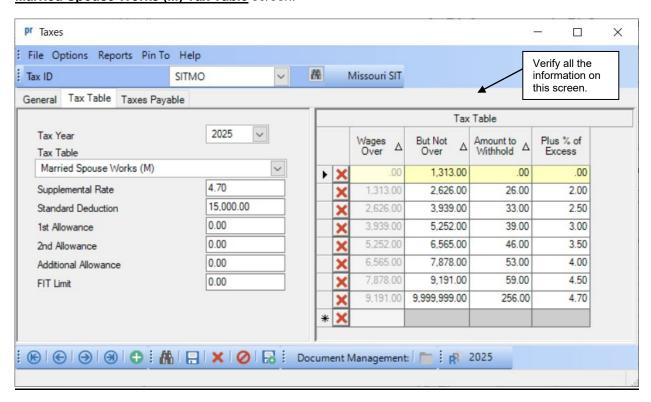
Head of Household (H) Tax Table screen:



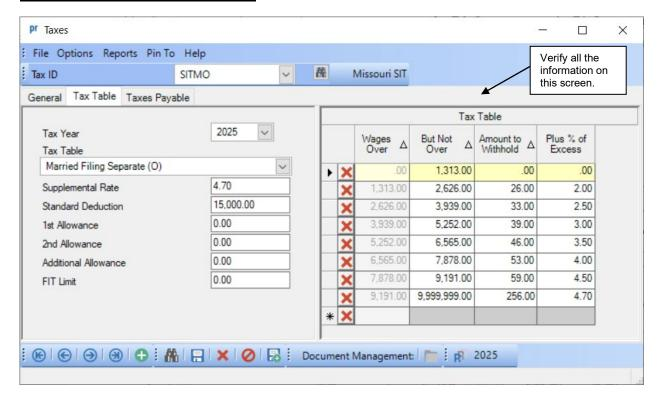
Married Spouse Does Not Work (X) Tax Table screen:



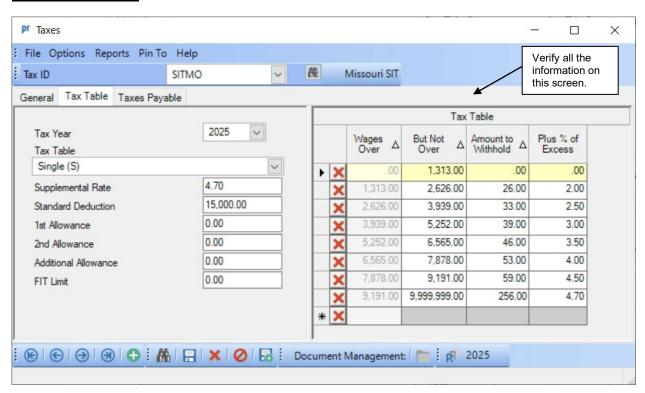
Married Spouse Works (M) Tax Table screen:



Married Filing Separate (O) Tax Table screen:



Single (S) Tax Table screen:



2025 Missouri State Unemployment Information

Missouri Department of Labor and Industrial Relations: http://labor.mo.gov/DES/Employers/tax rates#wagebase

The Taxable Wage Base for 2025 decreased to \$9,500. To verify the information, either key in the Tax ID or search for the ID in the Taxes option. On the Tax Table tab, enter 2025 in the Tax Year. The Tax Rate will reflect the value from the previous year and should be edited to be the appropriate figure if necessary. The Limit has already been updated to reflect the taxable wage base of 9,500.00. Below is a screen image of the 2025 limit information. Refer to Help Topic – Changing a Tax for detailed instructions to manually change a tax if needed.

